HP Series HPLS200/HPLS200S-1

Features

- High quality, reliable and complete generating sets.
- Every generating set carries a comprehensive test program which includes 25%, 50%, 75%, 100%, 110% loading test and series protecting function (example: Low oil pressure , High coolant temperature, over current/load etc.) check.
- Easy for operation and maintenance
- Compact structure & high-strength chassis.
- Base frame design incorporates an intergrade fuel tank for at least 8 hours running (up to 650KVA).
- The canopy body painting adopts the HenKel pretreatment process and the base frame painting adopts sandblasting +AkzoNobel powder, the paint warranty period can be 3 years.
- High-performance free-maintenance batteries with isolation switch.
- Anti- vibration pads are mounted between the engine/alternator feet and the base frame.
- Top lifting point and steel base frame with forklift holes, easy for transportation.
- Compliance with international electrical safety standards.
- Complete protection functions and safety labels.
- A large number of matching optional to meet the needs of various customers.



Quality system certified

OHSAS18001 System certification

Generating Set Technical Data

Prime power(Output)	200 kVA/160kW
Standby power(Output)	220kVA/176kW
Rated frequency	50 Hz
Rated speed	1500 rpm
Rated voltage	400 /230V
Phase	3
Power factor	0.8
Noise level @7m dB(A)(only for silent type)	70
Engine model	1106A-70TAG4
Alternator model	TAL-A46-B
Fuel consumption of 75% load	34.7 Litres/h
Fuel consumption of 100% load	45.8 Litres/h

Also available in the following voltages:

415/240V, 380/220V, 220/127V, 200/115V (According to customer requirements).

Rated Power/prime Power(PRP) :

Continuous running at variable load for unlimited periods with 10% overload available for 1 hour in any 12 hour period, in accordance with ISO8528.

Standby Power/Emergency Standby Power (ESP):

The maximum power available during a variable electrical power sequence, no overload on these ratings, in accordance with ISO 8528.

Tel: +254-716-200200/+254-717-200200

 Hyperteck Centre, Thika Super Highway, Exit 7 (Near Safari Park Hotel) ☎ info@hyperteckelectrical.com ⊕ www.hyperteckelectrical.com



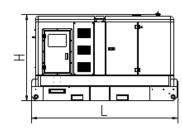


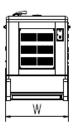


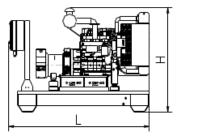
Photos are for reference only

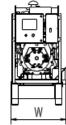
Dimension, Weight, Fuel Tank Capacity				
Generating set model	HPLS200S-1	HPLS200S-1		
Length(L) (mm)	3600	2850		
Width(W) (mm)	1130	855		
Height(H) (mm)	2080	1530		
Dry weight (kg)	2680	1790		
Tank capacity(L)	530	370		
The loading capacity (40'HC)	6 Sets	8 Sets		

This data sheet is for reference only, Please contact the salesman before ordering.













HP Series HPLS200/HPLS200S-1



Engine Specifications				
Engine model & manuf	acturer	1106A-70TAG2(Perkins)		
Emission Certification				
Number of cylinders		6		
Cylinder arrangement		In-line		
Cycle		Four stroke		
Aspiration		Turbocharged and air charge cooled		
Bore x Stroke		105 x 135 mm		
Displacement		7.01 Liter		
Compression ration		18.2:1		
Prime power/speed		155.4 kW/1500 rpm		
Standby power/speed		171.8 kW/1500 rpm		
Speed governor		Mechanical		
Cooling system		Forced Water Cooling Cycle		
Frequency droop		≤5%		
Total lubrication system	n capacity	18 Liter		
Coolant capacity (engin	e only)	9.5 Liter		
Fuel consumption	100% load	205.1 g/kW.h (at 1500 rpm)		
Starter motor		DC12V		
Charge alternator		DC12V		
Heavy duty Perkins	diesel engine	Cooling radiator and fan		
• Four stroke, water	cooled, naturally aspirated	• Starter battery(with lead acid) including		
Direct injection fuel system Flexible fuel connection hoses		Flexible fuel connection hoses		
Mechanical governor system		 Industrial capacity exhaust silencer and steel bellows 		
• 12V DC starter and charge alternator		Operation manuals and circuit diagram documents		

- 12V DC starter and charge alternator
- Operation manuals and circuit diagram documents •
- Replaceable fuel filter and dry element air filter •

Alternator Specifications					
Alternator model	or model TAL-A44-J				
Alternator manufacturer	LEROY SOMER				
Rated frequency /Rated speed		50 Hz /1	.500 rpm		
Rated output prime power		150KVA			
Rated voltage	Rated voltage 400 V				
Phase	3				
Power factor		0.8			
Efficiency (%)	92.3%				
Exciter type	Self excited, Brushless				
Voltage adjust range	≥5.0%				
Voltage regulation	tage regulation ≤±1.0%				
Insulation grade	Н				
Protection grade	IP23				
Alternator Optional					
Optional alternator brand	STAMFORD		Mecc alte	MPMC	
Optional alternator model	UCI 274F		ECP34 2L4A	LYG 274EC	
Exciter type	Self-excited		Self-excited	Self-excited	
Rated output prime power	160kVA		150KVA	150kVA	





Control System

All Polkar generating sets have a control cabinet mounted on the gen-set base frame.

NANO3 (ComAp)



Suitable for \leq 250kVA Gen-sets

DSE4520 (Deepsea)



Suitable for >250kVA Gen-sets

DSE7320 (Deepsea)



Suitable for all series Gen-sets

	NANO3	DSE4520	DSE7320	
The Controller LCD Display	control	control	control	Controller Optional
	system	system	system	
Voltage between phases(L-L)	\checkmark	\checkmark	\checkmark	IL-NT-AMF25(ComAp)
Voltage between neutral and phase(L-N)	×	\checkmark	\checkmark	Line AME 20 Constant
Frequency	\checkmark	\checkmark	\checkmark	
3 Phase current	\checkmark	\checkmark	\checkmark	
Real power(kW) and apparent power(kVA)	\checkmark	\checkmark	\checkmark	and annue in any real
Power factor	\checkmark	\checkmark	\checkmark	IC-NT-MINT(ComAp)
Engine speed	\checkmark	\checkmark	\checkmark	InteliCompact" ComAp
Running hours	\checkmark	\checkmark	\checkmark	
Coolant temperature	\checkmark	\checkmark	\checkmark	
Oil pressure	\checkmark	\checkmark	\checkmark	
Battery voltage	\checkmark	\checkmark	\checkmark	DSE8610(Deepsea)
LCD alarm indication	\checkmark	\checkmark	\checkmark	DSE8010(Deepsea)
3 Phase mains (utility) sensing	×	\checkmark	\checkmark	
Protecting Functions				<u>⊷</u> ⊖
Emergency stop button	\checkmark	\checkmark	\checkmark	• • • • • •
High coolant temperature	\checkmark	\checkmark	\checkmark	
Low oil pressure	\checkmark	\checkmark	\checkmark	HGM6120(SmartGen)
Over current/load	\checkmark	\checkmark	\checkmark	
under/over speed, frequency & voltage	\checkmark	\checkmark	\checkmark	
Low/High battery voltage	\checkmark		\checkmark	
Low coolant level	Optional	Optional	Optional	

Optional:

Engine	Alternator	Fuel System	Generating Set
 Water Jacket Preheater Oil Preheater Oil manual pump 	 PMG excitation Space heater Winding temperature measuring 	 12 / 24 hour base tank Dual wall base fuel tank Outside fuel tank Automatic fuel feeding Switch between external tank and base tank (three-way valve) 	Tools with the machineTrailer



Tel: +254-716-200200/+254-717-200200

Hyperteck Centre, Thika Super Highway, Exit 7 (Near Safari Park Hotel)
 info@hyperteckelectrical.com
 www.hyperteckelectrical.com

HP Series HPLS200/HPLS200S-1



Generating Set Color:

Parts –	Standar	d Color	Optional Color	
	RAL #	Reference	RAL #	Reference
Base frame	Jet black:RAL9005 RGB:003/005/010		Blue grey: RAL7031 RGB: 003/005/010	
	Pure white: RAL9010 RGB:250/255/255		Cream: RAL9001 RGB: 255/252/240	
Canopy	Traffic orange: RAL2009 RGB:235/059/028		Traffic red: RAL3020 RGB: 199/023/018	
			Melon yellow: RAL1028 RGB: 255/140/026	

Generating Set Type & Trailer Optional:



Our other related products:



Contact Us

Hyperteck Electrical Services Ltd. P. O. Box 15537-00100 Nairobi, Kenya, Hyperteck Centre, Thika Super Highway, Exit 7 (Between Crescent Petrol Station & A-Plus Motors, Near Safari Park Hotel) Tel: +254-716-200200, +254-717-200200 Email: info@hyperteckelectrical.com Website: www.hyperteckelectrical.com

